RehabBoost

QUICK STEP-BY-STEP INSTRUCTIONS

PATIENT







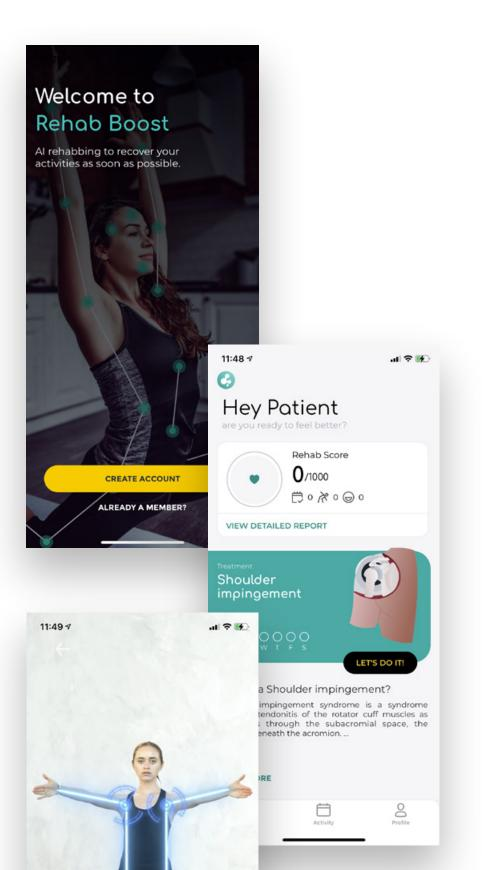


QUICK STEP-BY-STEP INSTRUCTIONS



In this document you.ll see quick step-by-step instructions on how to use the **Rehab Boost App.**


You will be guided through a comprehensive simplified instruction on how to use this product type within our AI Platform.

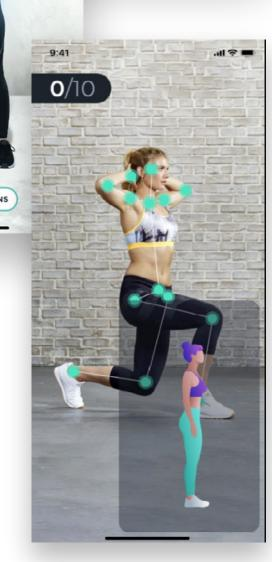


You can download the **Rehab Boost App** from the corresponding appstores by scanning this QR code.










www.rehabboost.com



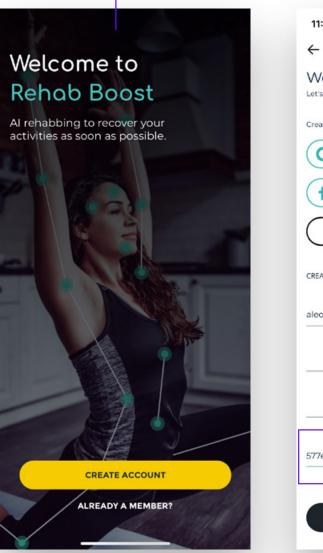
Download on the App Store

QUICK STEP-BY-STEP INSTRUCTIONS





In the app create an account by entering your name, any password of your choosing and the "Invitation Code" provided by e-mail for your therapist. You can enter the code manually or scan the provided QR code with your phone's camera



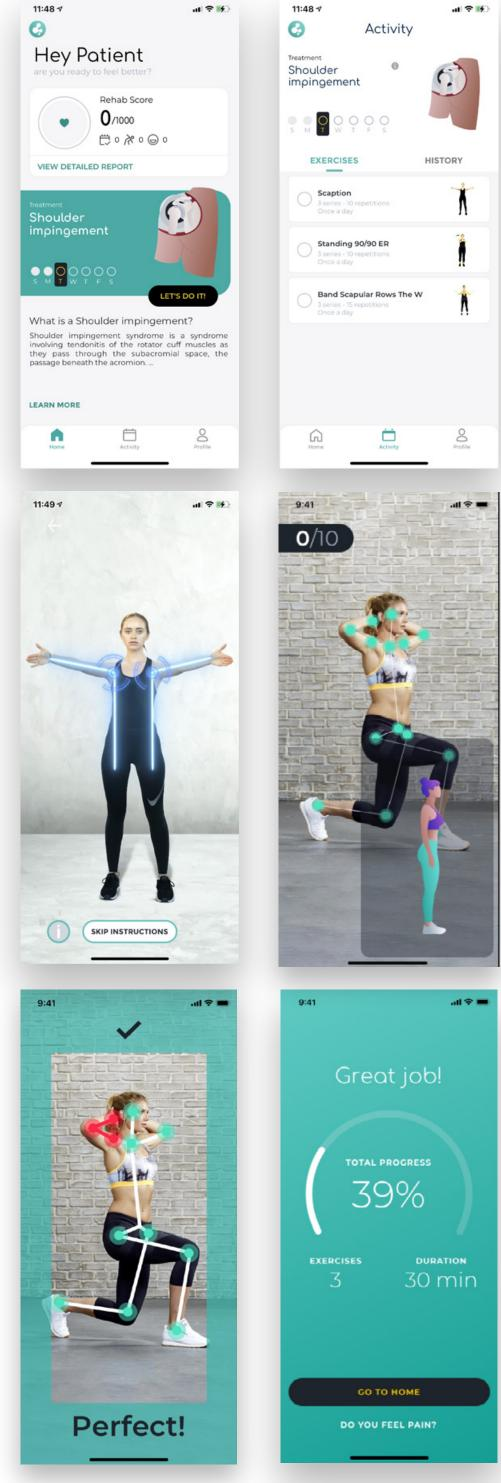
←		
Welcome	e to Rehab Bo ing your account.	ost Al!
Create with social	account	
G	GOOGLE	
f	FACEBOOK	
\square	Sign in with Apple	,
aleolguin@me.o	com	
577er0)

www.rehabboost.com

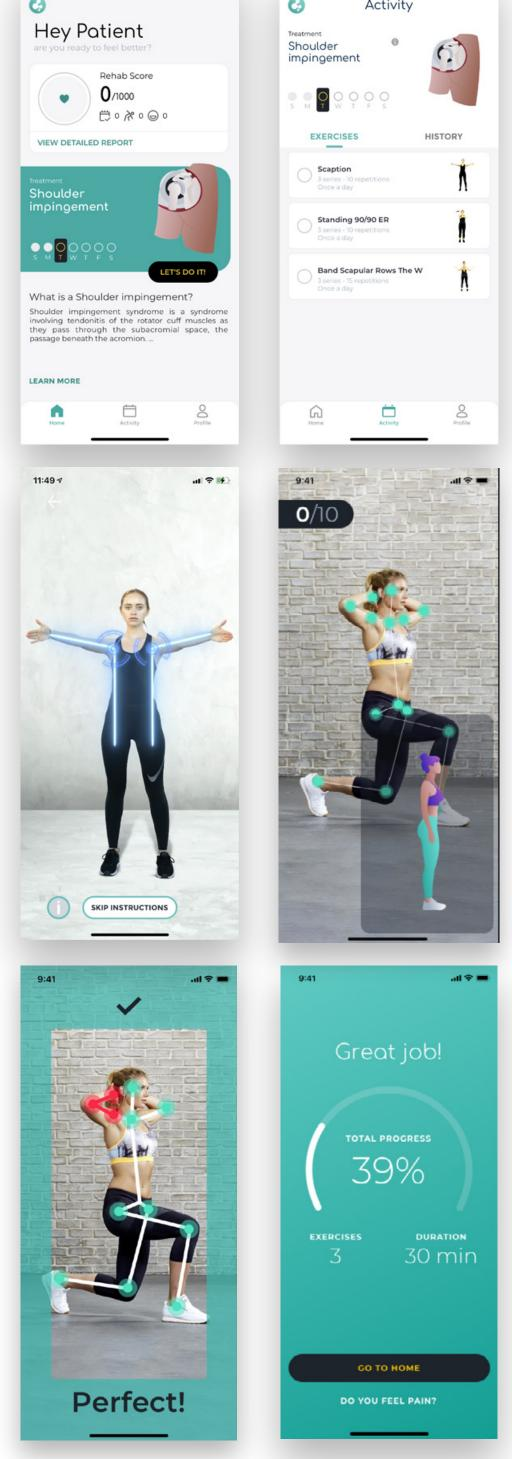


PATIENT

Your treatment plan will be automatically populated in the App so you can begin **Artifitial Intelligence** Rehabbing anytime, anywhere. Enjoy!



QUICK STEP-BY-STEP INSTRUCTIONS



www.rehabboost.com